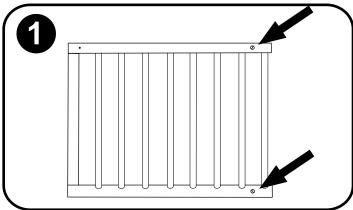
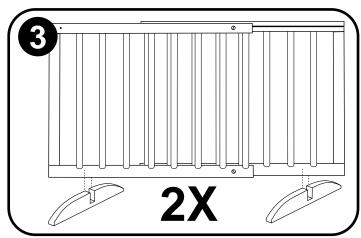
### MODEL SG-1 THE STEP-OVER GATE FOR SMALL BREEDS

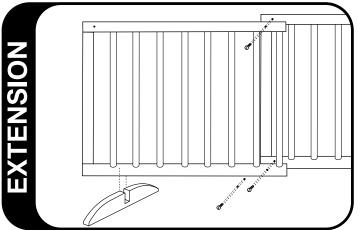
#### ß JCT ONS FΜ



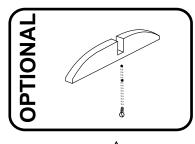
Loosen screws on gate (2X).



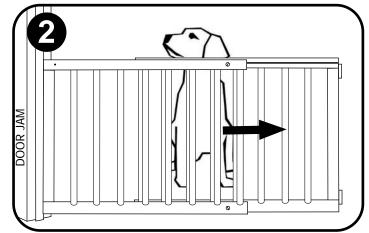
3. Slip feet onto bottom of gate.



If you have purchased an extension, attach with two (2) bolts and nuts through top and bottom of extension to current gate. Next add single foot to added extenstion.



To permanently attach foot to gate, attach with screw.



2. Extend gate to desired width and re-tighten screws. HINT: Gate can be placed against door jam for extra stability (see above).

# **GATE WARRANTY**

Your Cardinal Gate is warranted to be free of manufacturing defects for a period of one year from the date of purchase when used in homes, and according to manufacturers instructions. When used commercially, such as day care centers, the warranty is 90 days.

Cardinal Gates, Inc. will either repair or replace, at our option, any parts necessary to correct defects in material or workmanship during the warranty period. The warranty disclaims liability for incidental, special and consequential damages of any nature.

# TO EXERCISE WARRANTY:

Ship your gate in a protective carton, freight prepaid to: CARDINAL GATES, INC. 79 Amlajack Way Newnan, GA 30265

#### You must include the following:

- 1. Proof of purchase (store receipt, etc.).
- Brief note describing problem with gate.
  Full return address along with phone number.

## FOR FURTHER ASSISTANCE Call 1-800-318-3380 CARDINAL GAŤES If it's a Cardinal, It's the Best! 79 Amlajack Way

Newnan, GA 30265 770-252-4200 www.cardinalgates.com

WARNING: GATE IS **NOT** REOMMENDED FOR CHILDREN UNDER ANY CIRCUMSTANCES.